QuickStart Spartan[™] Noise Dosimeter





1

LD Atlas™ App







G4 LD Utility for PC





9 Enable Bluetooth

a) Insert Bluetooth Dongle in PC



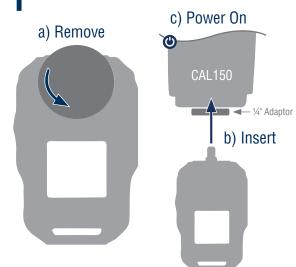
b) Enable on Mobile Device (No Pairing Required)



Power On

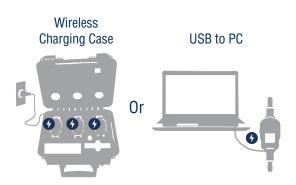


Begin Auto-Calibration



5 Charge

a) Connect to Power Source



Configure a Measurement





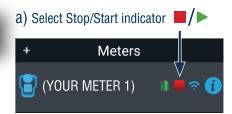
b) Select the Configuration icon ₹€



c) Input your criteria

Make a Measurement via App...



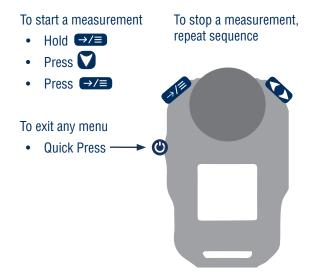




- a) Select your meter in the Meters panel
- b) Select View icon 💿
- c) Select Stop/Start indicator



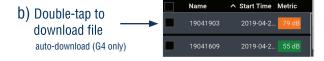
...Or via Meter



View Data, Reports

* Meters

a) Select your meter in the Meters panel (YOUR METER 1)



9 Additional Information

More Info

Included USB drive larsondavis.com

24-hour Technical Support

888.258.3222 716.926.8243

Components

Full list of components for your configuration are included in the product manual, provided on the USB drive

MAN-0323 revNR